

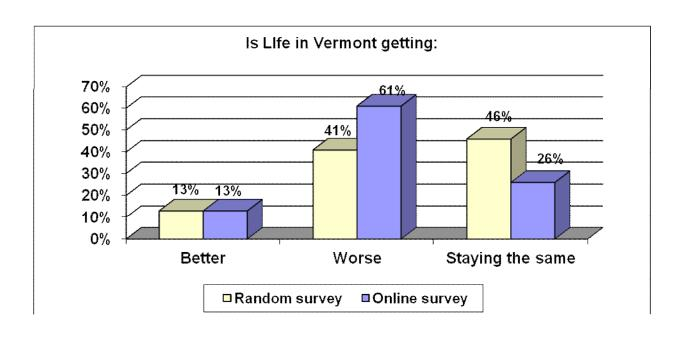
## **2010 PULSE OF VERMONT:**

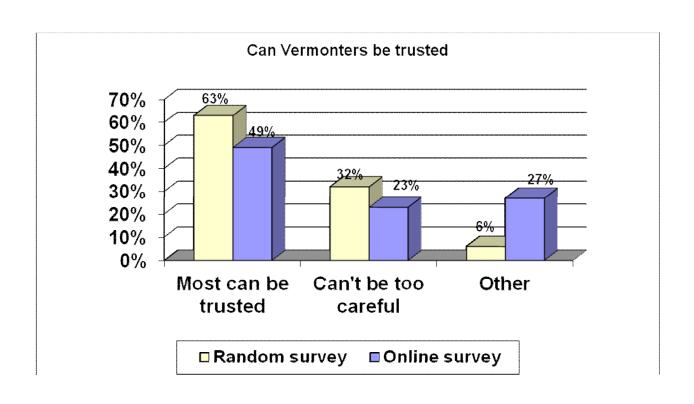
## **ONLINE APPENDIX**

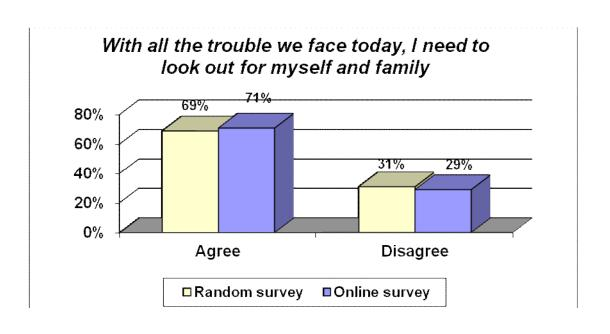
Each of the five Pulse of Vermont studies (1990, 1995, 2000, 2005, and 2010) has been based on telephone surveys conducted with just over 400 Vermonters who were randomly selected from phone listings. An online survey was added to the process in 2010 that was open to all Vermonters who may have heard about the study through either a VBR sponsored link on Vermont Public Radio or from an insert in the June bills from Comcast. By the end of the summer of 2010, over 500 Vermonters had shared their perspectives with us online. The following charts and tables compare the responses from the online survey to the random telephone survey conducted during the spring of 2010.

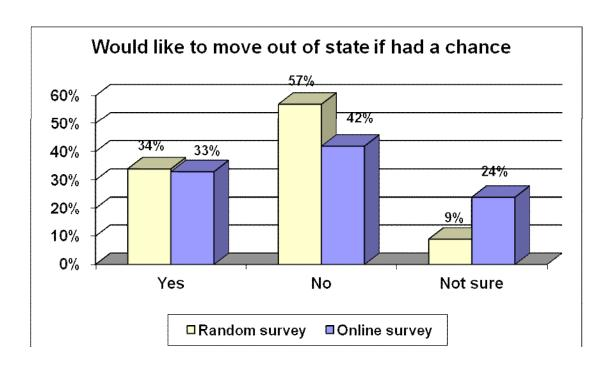
	Random Sample*	Online Sample
	(n=407)	(n=505)
Gender		
Male	43%	55%
Female	57%	45%
Nativity		
Born in Vermont	54%	33%
Born outside of Vermont	46%	67%
Age		
Under 25	2%	3%
25 to 39	16%	14%
40 to 64	58%	60%
65+	24%	23%
Education		
Under 12 yrs	10%	0%
12 yrs	32%	9%
Some college	16%	15%
2 yr degree	9%	10%
College graduate	20%	34%
Graduate-professional degree	13%	32%
Income		
Under \$25,000	15%	11%
\$25,000 to \$50,000	24%	26%
\$50,000 to \$100,000	37%	33%
Over \$100,000	15%	30%
Political orientation		
Liberal	36%	32%
Conservative	28%	29%
Moderate	36%	39%
County		
Chittenden County	27%	40%
Rest of State	73%	60%
Volunteered in last 12 months		
Yes	65%	70%
No	35%	30%

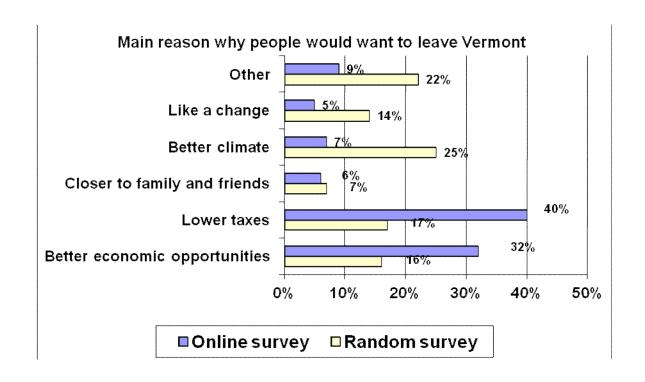
<sup>\*</sup> Data has been weighted by education. See: 2010 Pulse of Vermont

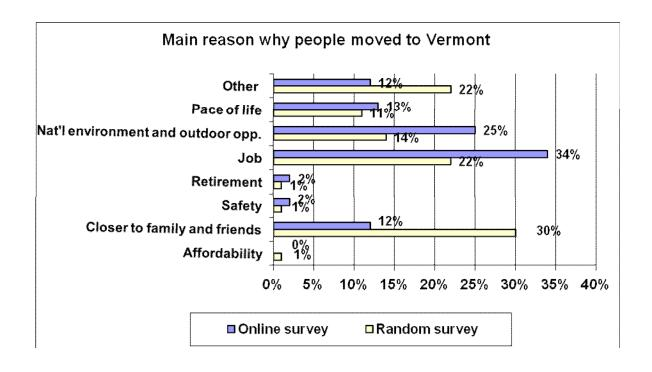




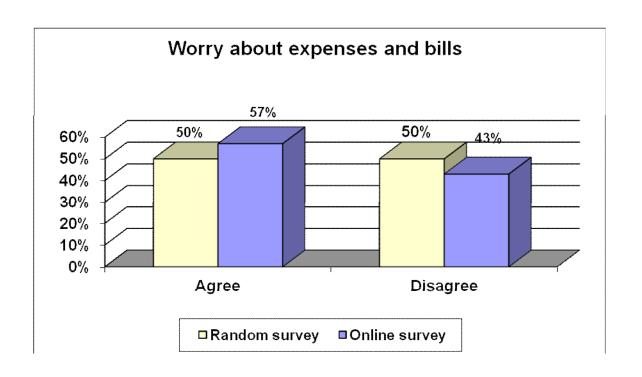


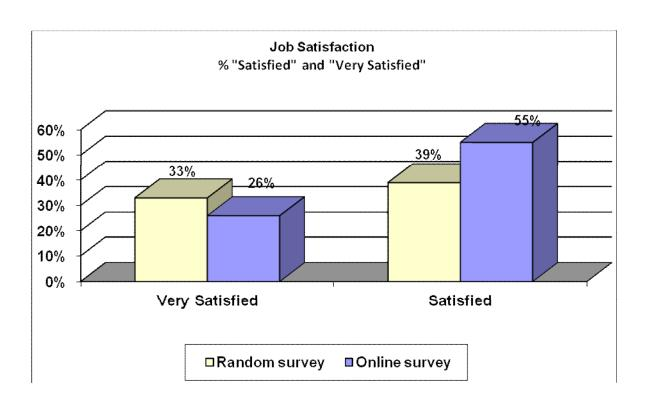


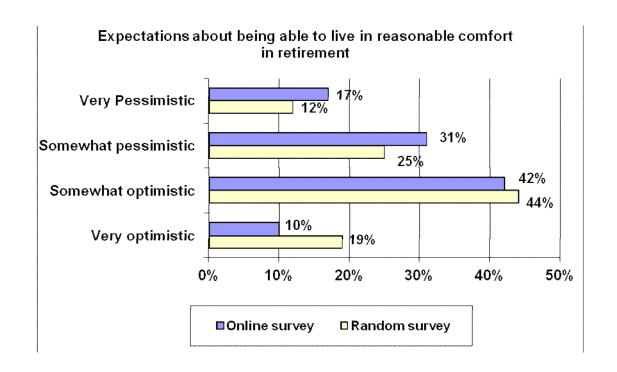


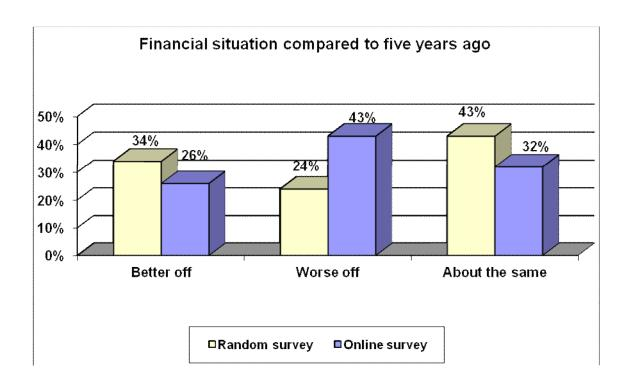


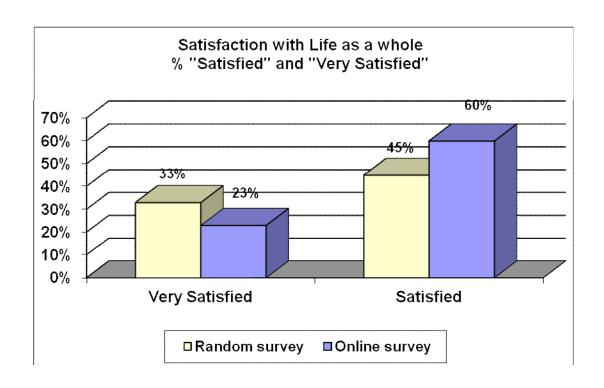
Confidence Levels in Vermont based Institutions?				
		Online Survey	Random Survey	
Confidence in public	Great deal of confidence	28%	32%	
schools?	Only some confidence	51%	61%	
	Hardly any at all	22%	7%	
	Total	100%	100%	
Confidence in financial	Great deal of confidence	46%	44%	
institutions?	Only some confidence	49%	48%	
	Hardly any at all	5%	8%	
	Total	100%	100%	
Confidence in major	Great deal of confidence	33%	28%	
Vermont companies	Only some confidence	58%	63%	
	Hardly any at all	9%	9%	
	Total	100%	100%	
Confidence in	Great deal of confidence	21%	25%	
organized religion in	Only some confidence	50%	55%	
Vermont	Hardly any at all	29%	21%	
	Total	100%	100%	
Confidence in colleges	Great deal of confidence	43%	57%	
in Vermont	Only some confidence	50%	41%	
	Hardly any at all	6%	1%	
	Total	100%	100%	
Confidence in	Great deal of confidence	9%	15%	
government in	Only some confidence	49%	59%	
Montpelier	Hardly any at all	42%	26%	
	Total	100%	100%	
Confidence in legal	Great deal of confidence	22%	22%	
system in Vermont	Only some confidence	51%	61%	
	Hardly any at all	27%	17%	
	Total	100%	100%	
Confidence in	Great deal of confidence	40%	47%	
hospitals/health care	Only some confidence	51%	47%	
providers in VT	Hardly any at all	9%	6%	
	Total	100%	100%	

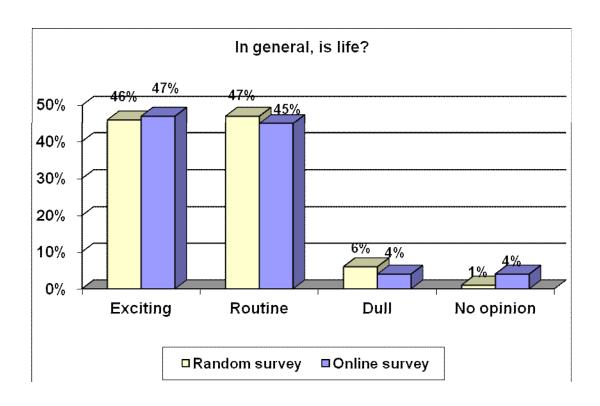












People's lives often turn out differently than they might have imagined. Think of yourself on a 10-step ladder. The top step (10) represents the best possible life you could have imagined for yourself and the lowest step (1) means that you have done less well than you expected. Taken as a whole, what step out of the 10 do you feel you are now on?

	Random Survey	Online Survey
1	2%	1%
2	3%	1%
3	4%	2%
4	4%	6%
5	14%	8%
6	13%	11%
7	18%	21%
8	25%	32%
9	8%	15%
10	11%	3%